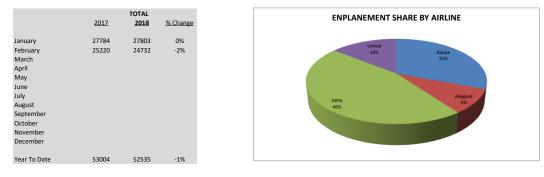
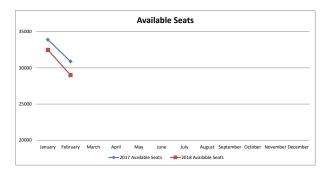
Enplanements	AL	ASKA AIRLIN	ES	ALL	EGIANT AIF	RLINES	D	ELTA AIRLI	NES	1U	NITED AI	RLINES	CHAR	TERS
	2017	2018	<u>% Change</u>	2017	2018	<u>% Change</u>	2017	2018	% Change	2017	2018	<u>% Change</u>	2017	2018
January	12013	8564	-29%	2524	2525	0%	9937	12786	29%	3310	3928	19%	190	0
February March	10536	7632	-28%	2119	2284	8%	9530	11240	18%	3035	3576	18%		
April														
May June														
July														
August														
September														
October														
November														
December														
Year To Date	22549	16196	-28%	4643	4809	4%	19467	24026	23%	6345	7504	18%	190	0

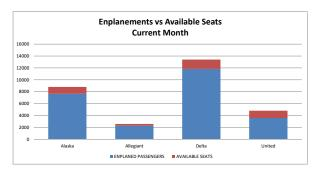


Available Seats	A	LASKA AIRLIN	ES	ALLE	EGIANT AIF	RLINES	D	ELTA AIRLI	NES	UN	ITED AII	RLINES		TOTAL	
	2017	2018	% Change	2017	2018	% Change	2017	2018	% Change	2017	2018	% Change	2017	2018	% Change
January February March April May June July August September October	13984 12768	9972 8804	-29% -31%	3426 2608	2888 2576	-16% -1%	12297 11844	14843 13401	21% 13%	4200 3666	4802 4216	14% 15%	33907 30886	32505 28997	-4% -6%
November December															
Year To Date	26752	18776	-30%	6034	5464	-9%	24141	28244	17%	7866	9018	15%	64793	61502	-5%

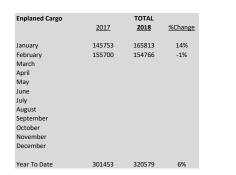


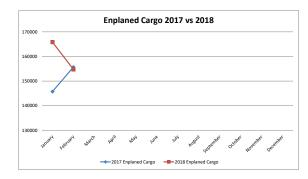
	AVAILABLE	ENPLANED	LOAD
	SEATS	PAX	FACTOR
AIRLINE			
ALASKA	12768	10536	83%
ALLEGIANT	2608	2119	81%
DELTA	11844	9612	81%
UNITED	3666	3035	83%
ALL AIRLINES	30886	25302	82%

AVAILABLE	ENPLANED	LOAD
SEATS	PAX	FACTOR
8804	7632	87%
2576	2284	89%
13401	11828	88%
4216	3576	85%
28997	25320	87%



Enplaned Cargo	AL	ASKA AIRLIN	ES		FEDEX			UPS	
	2017	2018	%Change	2017	2018	%Change	2017	2018	%Change
January February	2721 1404	1405 1646	-48% 17%	110993 113808	121543 114737	10% 1%	32039 40488	42865 38383	34% -5%
March	1101	1010	1,70	115000	111/0/	2/0	10100	50505	570
April									
May									
June									
July									
August									
September									
October November									
December									
Year To Date	4125	3051	-26%	224801	236280	5%	72527	81248	12%





Deplaned Cargo	AL	ASKA AIRLIN	ES		FEDEX			UPS	
	<u>2017</u>	2018	<u>%Change</u>	2017	<u>2018</u>	<u>%Change</u>	2017	2018	<u>%Change</u>
January February March April	6183 7160	2515 2983	-59% -58%	75509 68804	84017 76477	11% 11%	73617 71381	114372 98625	55% 38%
May June July August									
September October November December									
Year To Date	13343	5498	-59%	144313	160494	11%	144998	212997	47%

Deplaned Cargo	2017	TOTAL 2018	%Change
January	155309	200904	29%
February	147345	178085	21%
March			
April			
May			
June			
July			
August			
September			
October			
November			
December			
Year To Date	302654	378989	25%

