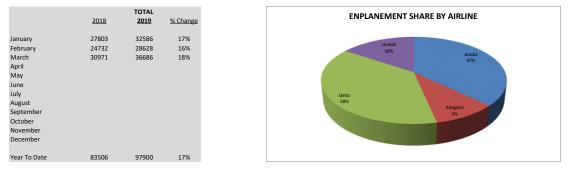
Enplanements	AL	ASKA AIRLINE	S	ALLI	EGIANT AIR	LINES	D	ELTA AIRLIN	ES	1U	NITED AI	RLINES	CHAR	TERS
	2018	2019	% Change	2018	2019	<u>% Change</u>	2018	2019	% Change	2018	2019	<u>% Change</u>	2018	2019
January February	8564 7632	12681 10441	48% 37%	2525 2284	2763 2768	9% 21%	12786 11240	12458 10647	-3% -5%	3928 3576	4684 4772	19% 33%	0 138	0 252
March	10838	13303	23%	3135	3744	19%	13295	13888	-5%	3703	5751	55%	88	0
April May														
June July														
August September														
October November														
December														
Year To Date	27034	36425	35%	7944	9275	17%	37321	36993	-1%	11207	15207	36%	226	252

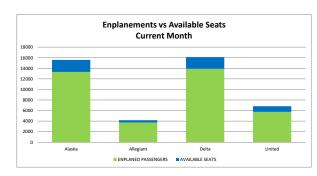


Available Seats	AI	ASKA AIRLINES	S	ALLE	GIANT AIRI	LINES	D	ELTA AIRLIN	IES	U	NITED AII	RLINES		TOTAL	
	2018	2019	% Change	2018	2019	% Change	2018	2019	% Change	<u>2018</u>	2019	<u>% Change</u>	2018	2019	% Change
January February March April May	9972 8804 14058	15808 12236 15580	59% 39% 11%	2888 2576 3356	3153 3507 4173	9% 36% 24%	14843 13401 15756	15469 13233 16112	4% -1% 2%	4802 4216 4582	5690 5796 6822	18% 37% 49%	32505 28997 37752	40120 34772 42687	23% 20% 13%
June July August September October November December															
Year To Date	32834	43624	33%	8820	10833	23%	44000	44814	2%	13600	18308	35%	99254	117579	18%

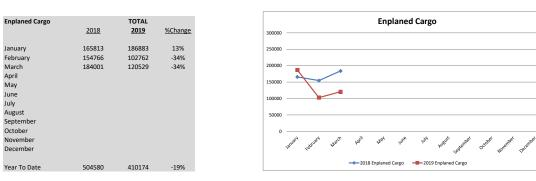


	AVAILABLE	ENPLANED PAX	LOAD
	SEATS	ENPLANED PAX	FACTOR
AIRLINE			
ALASKA	14058	10838	77%
ALLEGIANT	3356	3135	93%
DELTA	15756	13295	84%
UNITED	4582	3703	81%
ALL AIRLINES	37752	30971	82%

AVAILABLE	ENPLANED	LOAD
SEATS	PAX	FACTOR
15580	13303	85%
4173	3744	90%
16112	13888	86%
6822	5751	84%
42687	36686	86%



Enplaned Cargo		ALASKA AIRLINES	;		FEDEX			UPS	
	2018	2019	%Change	2018	2019	%Change	2018	2019	%Change
January	1405	1225	-13%	121543	144702	19%	42865	40956	-4%
February	1646	925	-44%	114737	72645	-37%	38383	29192	-24%
March	1178	1221	4%	145576	73510	-50%	37247	45798	23%
April									
May									
June									
July									
August									
September									
October									
November									
December									
Year To Date	4229	3371	-20%	381856	290857	-24%	118495	115946	-2%



Deplaned Cargo	AL	ASKA AIRLINES	5		FEDEX			UPS	
	2018	2019	%Change	2018	2019	%Change	2018	2019	%Change
January February March May June July August September October November	2,515 2,983 4,737	4,295 5,131 5,465	71% 72% 15%	84,017 76,477 72,090	65,219 55,403 60,506	-22% -28% -16%	114,372 98,625 107,662	95,190 90,745 97,959	-17% -8% -9%
December									
Year To Date	10,235	14,891	45%	232,584	181,128	-22%	320,659	283,894	-11%

10%

10,990

Deplaned Cargo		TOTAL	
	2018	<u>2019</u>	%Change
January	200,904	164,704	-18%
February	178,085	151,279	-15%
March	184,489	163,930	-11%
April			
May			
lune			
July			
August			
September			
October			
November			
December			
Year To Date	563,478	479,913	-15%
Year To Date Aircraft Operations	563,478	479,913 <b>TOTAL</b>	-15%
	563,478 <u>2018</u>	·	-15% <u>%Change</u>
Aircraft Operations		TOTAL	%Change 15%
Aircraft Operations	2018	TOTAL 2019	%Change
Aircraft Operations January February March	<u>2018</u> 2,979	<b>TOTAL</b> <u>2019</u> 3,437	%Change 15%
Aircraft Operations January February	<u>2018</u> 2,979 2,789	<b>TOTAL</b> <u>2019</u> 3,437 2,833	<u>%Change</u> 15% 2%
Aircraft Operations lanuary February March April May	<u>2018</u> 2,979 2,789	<b>TOTAL</b> <u>2019</u> 3,437 2,833	<u>%Change</u> 15% 2%
Aircraft Operations lanuary February March April May Liune	<u>2018</u> 2,979 2,789	<b>TOTAL</b> <u>2019</u> 3,437 2,833	<u>%Change</u> 15% 2%
Aircraft Operations Ianuary March April May June July	<u>2018</u> 2,979 2,789	<b>TOTAL</b> <u>2019</u> 3,437 2,833	<u>%Change</u> 15% 2%
Aircraft Operations lanuary February March April May June July August	<u>2018</u> 2,979 2,789	<b>TOTAL</b> <u>2019</u> 3,437 2,833	<u>%Change</u> 15% 2%
Aircraft Operations lanuary February March April May Liune Luly August September	<u>2018</u> 2,979 2,789	<b>TOTAL</b> <u>2019</u> 3,437 2,833	<u>%Change</u> 15% 2%
Aircraft Operations Ianuary February March April May June July July August September October	<u>2018</u> 2,979 2,789	<b>TOTAL</b> <u>2019</u> 3,437 2,833	<u>%Change</u> 15% 2%
Aircraft Operations lanuary February March April May Liune Luly August September	<u>2018</u> 2,979 2,789	<b>TOTAL</b> <u>2019</u> 3,437 2,833	<u>%Change</u> 15% 2%

9,997

Year To Date

